

Audixi 10 smart Audiometer

Our Company at a glance

What we do

Kiversal is a **medtech company** with the mission of **developing a new medical infrastructure** by using **smart medical devices** with high connectivity to achieve the **digital transformation** of processes



Company founded

Feb 2016



headquarters

Barcelona

Value Proposition

We want to become a benchmark in the medical sector by connecting our diagnostic smart medical devices to the medical centres infrastructure and combining medical equipment, ICT and AI for the diagnosis of basic diseases related to hearing loss



Audixi 10 Description and configurations

DIGITAL AUDIOMETER, PRODUCTIVE AND CONNECTED

- Technology digital tablet. Easy to use. Fast learning.
- Remote and instant metrological calibration (fully operational)
- Customizable to specific customer needs
- Standalone (with Li-Po battery on '+' models)
- Connected to the Internet (and to the customer technology systems)
- Compatible to most printers on the market (network and USB)
- Patented calibration system assisted remotely
- Plug & Play transducer recognition system

CONFIGURATIONS (4 models)

•	Audixi 10 A	Occupational medicine. Air conduction pure tone
---	-------------	---

- Audixi 10 B Diagnostic. Air conduction + bone conduction
- Audixi 10 C
 Advanced diagnostic. Air and bone conduction + speech audiometry
- Audixi 10 D Clinic diagnostic. Air and bone conduction, speech audiometry + over-threshold tests

All models can optionally include High Frequency (HF) tests and Li-Po batteries (models +)

Models *Audixi 10 HF*: AHF / BHF / CHF / DHF

Models *Audixi* 10 +: A+ / B+ / C+ / D+ / AHF+ / BHF+ / CHF+ / DHF+











Digitize the audiometric sector

Audixi 10

Innovation into audiometry



DIGITAL TRANSFORMATION: Less time in the medical procedure to be performed applying ICT solutions (data integration: HIS/EMR)



INNOVATION: Maintenance and calibration assisted remotely (patented), no downtime by using our Plug&Play recognition system for transducers



CLOUD connectivity (Machine Learning): automated speech audiometry testing with speech recognition on the cloud (KiCloud)



Remote maintenance and calibration



IoMT + Artificial Intelligence






Audixi 10 features



Digital transformation

- -Intuitive and easy-to-use interface.
- -Compact, ergonomic and easy to use. Its technical capacity allows updates without changing product.
- -Report generation with coloured audiogram in PDF, CSV and XML formats.



Productive and connected

- -Direct data integration (HIS/EMR).
- -File export to SFTP / SMB / GDT shared folder on your computer in PDF, CSV and XML formats.
- -Reports emailed in PDF format.
- -Remote management of the device (VNC client).
- -Printing of reports on network (Ethernet, WiFi) and local (USB) printers.
- -Agenda for the testing programming.
- -Internal databases of patients and tests.



Innovation in calibration

- -Safe, reliable and easy care.
- -Its patented instant metrological calibration service makes your audiometer be fully operational, without unplanned stops or downtime.
- -Different headphones (transducers) can be shared between several devices.
- -Plug&Play transducer recognition system.



Audixi 10 | Innovation into audiometry

WHY IS THE Audixi 10 A UNIQUE AND INNOVATIVE AUDIOMETER IN THE MARKET?

Competitive advantages:

- Digital technology. Ergonomic and easy to use. Rapid learning
- Automatic audiometry (from the most basic model). Configurable execution frequencies
- <u>Portable and standalone</u> (with rechargeable Li-Po battery: up to 6 hours of autonomy)
- Connected to the Internet. Prepared for remote monitoring and AI upcoming applications
- File export to shared folder in SMB protocol on your computer in PDF, CSV and XML formats.
- File export to shared folder in **SFTP** protocol: secure file transfer over the Internet
- File export to shared folder in **GDT** protocol: text files (German market)
- Direct data integration (HIS / EMR): REST and SOAP WebServices
- Report emailed in PDF format directly from the device
- Connectable to most printers on the market (local and / or network)
- Upgradable to higher models without changing physical device
- <u>Remains fully operational</u>. Without unplanned stops or downtime derived from maintenance and calibration
- Different headphones (transducers) can be shared between several devices
- Agenda for scheduling tests. Internal patient and tests databases (allows "multiconsultation")
- Reports with colour audiogram (PDF, CSV and XML formats)






Audixi 10 | Functions and Technical Specifications

FEATURES

- Two independent channels
- · Manual pure tone audiometry with or without masking, narrowband or wideband
- Automatic pure tone audiometry (Hughson-Westlake) via air and bone conduction
- Speech audiometry: direct and/or recorded voice
- Over threshold tests: Sisi & Weber, UCL & MCL, ABLB & Stenger, MLB & Tone Decay (divided into 4 packages)
- Patient management and appointment calendar management
- Patients and tests database (up to 100,000 tests)
- Customizing the system: languages, date and time, local / remote calendar, diagnostics (3) levels (3), printers, network (DHCP or manual)
- Test report with colour audiogram (printing and e-mailed in PDF format, export to SFTP / SMB / GDT shared folder in PDF, CSV, XML formats, direct integration with REST and SOAP WebServices)
- Compatible with most printers on the market (Ethernet, WiFi and USB)

TECHNICAL SPECIFICATIONS

- Signals: continuous pure tone, pulsed tone, warble tone and external signal
- Synchronous and contralateral masking, narrowband or wideband
- Type 1, 2, 3 or 4 Pure Tone Audiometer depending on configuration (IEC 60645-1)
- Type A or B Speech Audiometer depending on configuration (IEC 60645-2)
- Attenuation stepping 1, 2 and 5 dB
- 10.1" colour multi-touch screen , screen resolution of 1024 x 600 pixels
- Power supply (100V...240V, 50/60Hz) and Li-Po battery (optional)
- Dimensions: 278 x 178 x 36 mm (L x W x H)
- Weight 1 kg (without battery)







Audixi 10 | Levels & frequencies. Standards

LEVELS AND FREQUENCIES

➤ Via air conduction: Level (max.): -10 to 120 dB HL

Frequencies: 125, 250, 500, 750, 1000, 1500, 2000, 3000, 4000, 6000, 8000 Hz

Via bone: B71 Level (max.): -10 dB to 80 dB HL

Frequencies: 250, 500, 750, 1000, 1500, 2000, 3000, 4000, 6000 Hz

B81 Level (max.): -10 dB to 90 dB HL

Frequencies: 250, 500, 750, 1000, 1500, 2000, 3000, 4000, 6000, 8000 Hz

High Frequency : Level (max.): -10 to 100 dB HL

Frequencies: 8, 9, 10, 11.2, 12.5, 14, 16 kHz

> Free field speakers: Level (max.): -10 to 100 dB SPL

Same frequencies as in high frequency and air conduction











STANDARDS AND REGULATIONS

- Medical Device 93/42 / EEC Class IIa
- ROHS2 2011/65 / EU
- EN 60645-1 / EN 60645-2 / EN 60645-4 / EN 60601-1 / EN 60601-1-2





Audixi 10 | Reports and audiograms



Kiversal


Audiometry report


 Name:
 Joan
 ID:
 20
 Date:
 26/10/2019

 Last Name:
 Doe
 Age:
 52
 Reference:
 90

 Gender:
 Female
 Technician:
 Audixi10

Tonal Audiometry





	125	250	500	750	1K	1K5	2K	3K	4K	6K	8K
AC L			30		30		35	40	40		
AC R			20		20		20	20	20		
BC L											
BC R											
FF L											
FF R											

AAO 1979 Diagnosis

R.E. LE.
Hearing Loss (%) 0.00 13.13
Average (dBs) 20.00 33.75
Bilateral Loss (%) 2.19

ELI Index

Right Ear: B. Normal Good

Left Ear:
D. Deafness suspicion

Comments

DIAGNOSTIC SUITE:

Report with Colour audiogram (printing and e-mailed in Pdf format, export in Pdf, XML and CSV formats)

Index Calculation:

- ✓ ELI index (Early Loss Index)
- ✓ Index SAL (Speech Average Loss)
- ✓ Modified Klockhoff index

Calculation of diagnostics including Hearing loss degree:

- > 1979 AMA/AAO (American Medical Association)
- BSA (British Society of Audiology)
- Fletcher Index

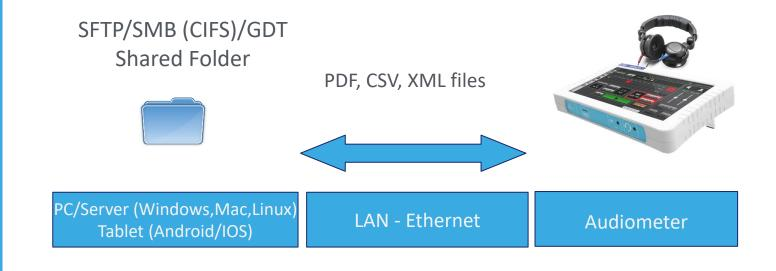
Connectivity & Data integration

All these features allow to **CONNECT** our device directly to the **SYSTEM**.





Parseable messages in XML, CSV and PDF

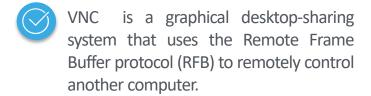






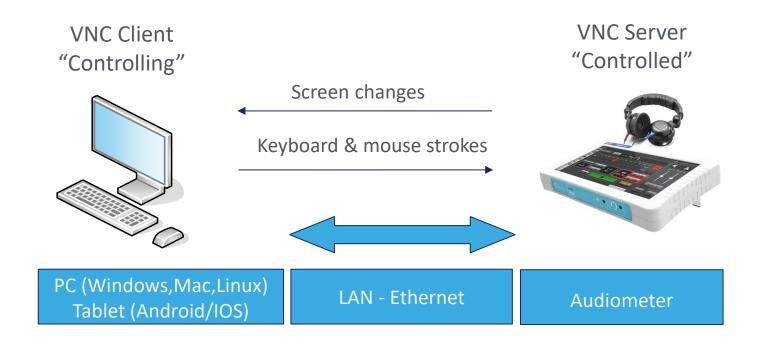
VNC Remote Control

These features allow to **CONTROL** our device **REMOTELY**.



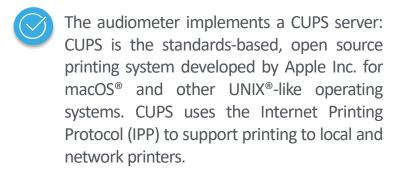
It transmits the keyboard and mouse events from one computer to another, relaying the graphical-screen updates back in the other direction, over a network.

Free VNC clients: TightVNC (Windows, Mac, Linux), Remmina (Linux)



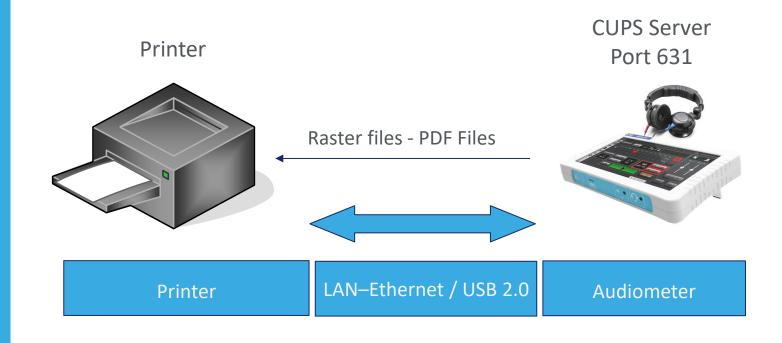
Printer connectivity CUPS server

These features allow to **PRINT** reports in USB or network printers.



Generic Drivers are installed: ESC – Dot Matrix PCL 3, 4, 5c, 6 Postscript

PPD Drivers can be downloaded from https://www.openprinting.org/printers or from manufacturers







Audixi 10 Our range of smart-audiometers

No need to change our device. Audixi 10 can be upgraded from Occupational Medicine to Clinical Diagnosis by adding the corresponding transducers and/or accessories and releasing Software licenses.

Occupational medicine (Models A to AHF+)

 Screening: pure tone audiometry (PTA) tests, via air conduction, with or without Masking and Automatic audiometry (Hughson-Westlake)

Diagnosis (Models B to BHF+)

 Plus via bone conduction: manual and automatic tests with or without masking

Advanced Diagnosis (Models C to CHF+)

 Plus Speech audiometry: SRT, WRS, UCL/MCL Sources: direct and/or recorded voice (CD, FLAC) and over-threshold tests UCL and MCL

Clinical Diagnosis (Models D to DHF+)

Plus Over threshold tests: Sisi and Weber;

ABLB and Stenger; MLB and Tone Decay

NEW OPTIONAL TESTS:

- **OPTIX Module** for Vision Control as a Software module for Audixi 10
- Masking assessment: Auto masking and Masking help

















Audixi 10 OPTIX Module

The ideal companion for your Kiversal Audixi 10 audiometer

OPTIX is our first **Audixi 10 add-on module**. Our new digital control vision system with a remote touch screen console to simplify the control of the instrument from the first use and to guarantee the professional a better working position.

FEATURES:

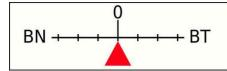
- Portable: ultra-light (460g.)
- Complete set for eye examination: adjustable examination distance between 40cm and 6m.
- Optotypes presented in a casual way. Wide range of application.
- Remote touch screen console. It simplifies the control of the device.
- Software upgradeable through a simple automatic function.

TECHNICAL SPECIFICATIONS:

- Display technology: IPS TDDI 16.7 M colours | LED backlight | Stereo test in red cyan mode
- Multilingual interface
- Integration: MB/CIFS, SFTP, DGT, SOAP & REST Web Services, email (SMTP)
- Data format: PDF (report), XML, CSV
- Connectivity: Ethernet, WiFi





















REMOTE CONTROL:

Audixi 10 audiometer 10.1" colour multi-touch screen. Screen resolution of 1024 x 600 pixels.

Operating system Linux Embedded.

SCREEN DISPLAY:

Tablet 10.3": FHD Resolution 1920 x 1200 (220 ppi).

RAM: 2 GB LPDDR4x*. 32 GB Disk (eMCP4x, eMMC)

Dimensions (L x W x H): 244.2 x 153.3 x 8.15 mm.

Weight 460a.

Battery 5000 mAh. Battery life 8.5

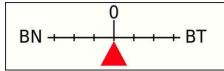
hours.



ПППППП













Current Projects

Pilot tests tele-audiometry, new tests and automated speech audiometry (IA)



Pilot test for tele-audiometry with a public Hospital in Barcelona area for Primary care.

Objective: carry out audiometry diagnostic tests in a large area of Catalan territory without the need to transfer audiologists.

New tests developed in-house with the collaboration of public Hospitals:

- ✓ Digital Visual Reinforcement Audiometry (VRA) test
- ✓ Pediatric Conditioned Play Audiometry (CPA)
- ✓ Tinnitus test
- ✓ Ability to add more tests

Automation of Speech audiometry by using Machine Learning (IA): Project with the collaboration of CREB-UPC.

Objective: to reduce timing in performing the current test (about 2 hours). Industry 4.0

KiCloud: Our solution

an easy-to-use and efficient solution to solve inefficient, analogue medical data processing

In development

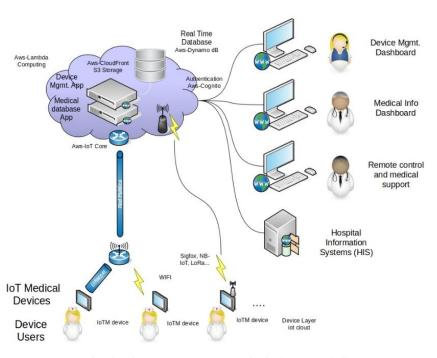


Figure 1: KiCloud architecture connecting multiple devices and allowing remote control for recalibration purposes and automated updates

Serverless, SaaS-based Application with an IoT layer that offers data transfer from medical diagnostic devices to any HIS system or any complementary device using a container app.



NO SERVER MANAGEMENT: There is no need to provision or maintain any servers, there is no software or runtime to install, maintain or administer



FLEXIBLE SCALING: The application can be scaled automatically or by adjusting its capacity through toggling the units of consumption (e.g. throughput, memory) rather than units of individual servers



PAY FOR VALUE: Pay for consistent throughput or execution duration rather than by server unit



AUTOMATED HIGH AVAILABILITY: Serverless provides built-in availability and fault tolerance. Clients do not need to architect for these capabilities since the services running the application provide them by default

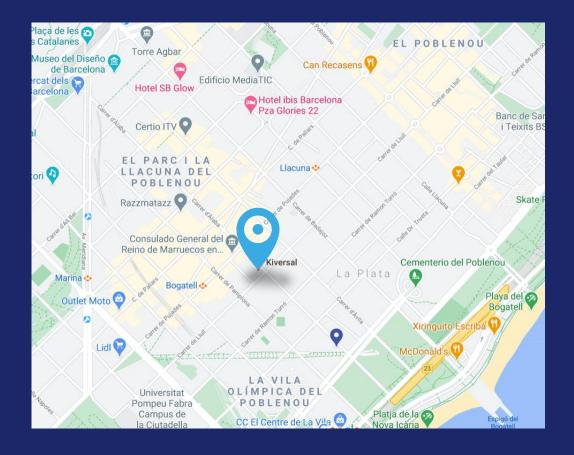


NOAH compatibility and automated Speech Audiometry testing with speech recognition on the cloud





Contact us



Kiversal

Devimetrix, S.L.

Àlaba 51, 1-3A, 08005 Barcelona, Spain

T. (34) 93 551 14 95

E-mail: info@kiversal.com









